

## **Investor Presentation**

November 2024



## Agenda

Eutelsat in a snapshot

Key market trends

Combination with OneWeb

Q1 2024-25 performance

Strategy and Outlook

Proposed partial sale of passive ground infrastructure

Appendix

#### Appendix

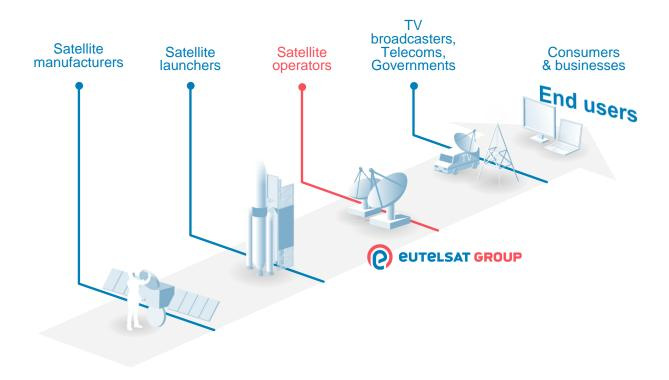
FY 2023-24 financials



Eutelsat in a snapshot



#### Eutelsat within the satellite value chain





#### **Business characteristics**

#### High barriers to entry

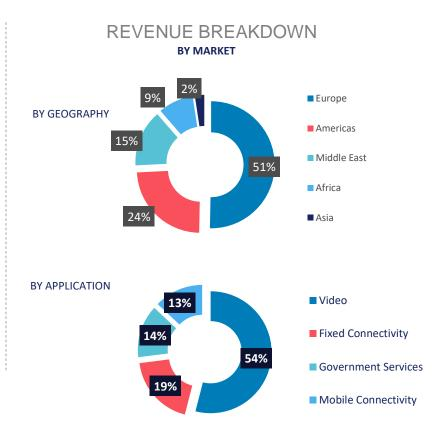
- Finite resource of orbital positions and frequencies, regulated at ITU level and with key commercial orbital positions and spectrum already into use
- High upfront CAPEX before operations
- High technology and technical expertise through satellite lifecycle

#### Resilient business model

- Significant backlog with long-term contracts
- Economies of scale
- High operating margins
- Predictable operating cash flow

## Eutelsat Group Key data

- FY 24 revenues €1.2bn
- Global coverage with a fleet of 35¹ Geostationary satellites
  - C. 1,200 transponders
  - Broadcasting c. 6,500 television channels
  - More than 690 Gbps high throughput capacity aimed at the Connectivity Market<sup>2</sup>
- OneWeb Low Orbit (LEO) Constellation of 654 satellites
- Total backlog representing 3.5 years of revenues



<sup>&</sup>lt;sup>1</sup>As of November 2024

<sup>&</sup>lt;sup>2</sup>Considering average efficiency over the GEO fleet

## Revenues by application (FY 2023-24)



**VIDEO** 



- → Direct-to-Home (DTH)
- → Cable headends
- → Professional Video



FIXED CONNECTIVITY



- Internet access for households & corporates
- → Mobile backhaul
- → Corporate networks



GOVERNMENT SERVICES



- Military
- Security



MOBILE CONNECTIVITY

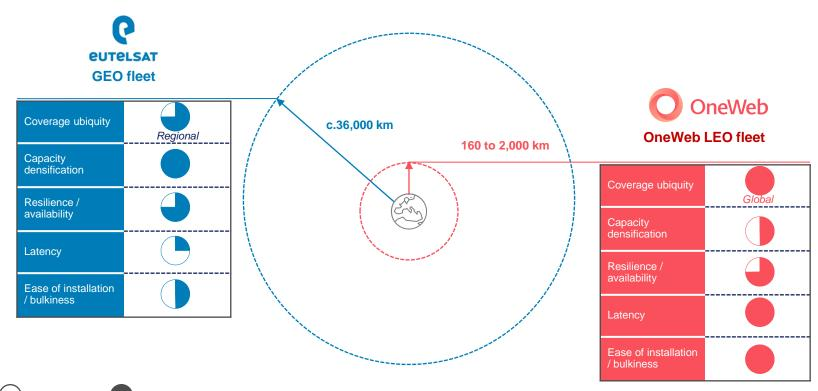


- → In-flight Connectivity
- Maritime Connectivity

#### **Eutelsat OneWeb combination**



#### Eutelsat Group operates global fleets of 35 GEO and 654 LEO satellites



#### Two highly complementary businesses



eutelsat Group ©2023 Eutelsat Group, All rights reserved.

# New GEO assets delivering incremental capacity to adress Connectivity market

#### **KONNECT VHTS**



- Entered service in October 2023
- Ka-band capacity of 500 Gbps, offering capacity allocation flexibility & optimal spectrum use,
- Supporting the development of our European fixed broadband and in-flight connectivity businesses.
- Commitments totaling c.€450m

#### **EUTELSAT QUANTUM**



- Launched in July 2021, it offers extensive coverage of the MENA region and beyond.
- In-orbit reprogrammable features set a new standard in flexibility and principally address markets that are highly changeable and mobile.
- Fully commercialized within 18 months of entry into service

#### **EUTELSAT 10B**



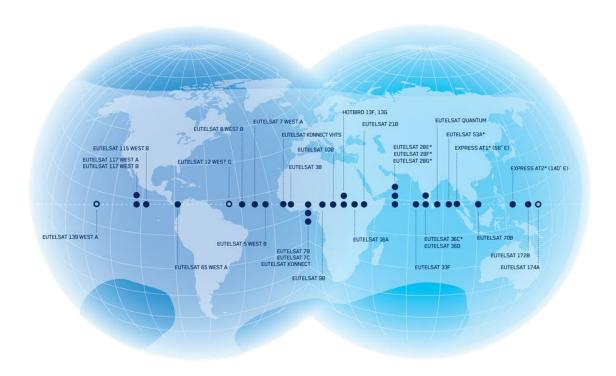
- Entered service in July 2023
- Unique visibility spanning from the Americas to Asia
- Two new multi-beam HTS Ku-band payloads able to offer a throughput of c. 35 Gbps
- Firm multi-year capacity commitments leading maritime and in-flight connectivity service providers

#### FLEXSAT AMERICA by 2028 (delivery)



- New generation of high-throughput, software-defined satellite, allowing flexibility and instant reconfigurability, to adapt to changing missions
- Designed to accommodate joint GEO-LEO services, specifically in zones where demand is highly concentrated.
- Reinforcing Eutelsat's in-space assets to serve surging demand for Connectivity in the Americas

## Eutelsat's global GEO network



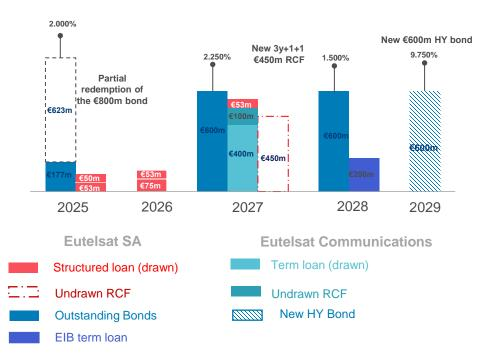




UNDER REDEPLOYMENT: EUTELSAT HOTBIRD 13E EUTELSAT 33E EUTELSAT 36B

FUTURE SATELLITES : FLEXSAT AMERICA FLEXSAT ASIA

## Bond & Bank Debt maturity schedule



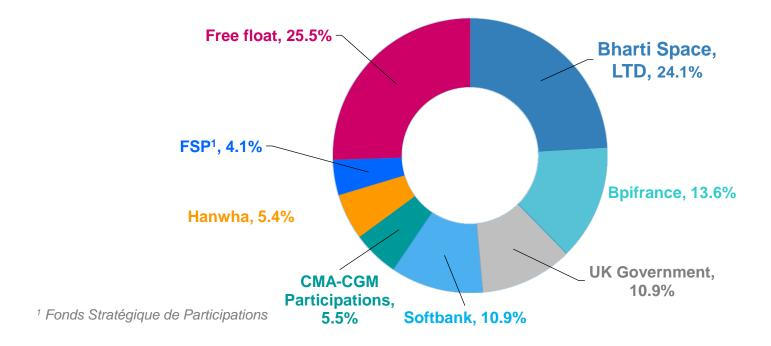
- Average cost of debt after hedging of 4.87%<sup>1</sup>
- Average weighted maturity of 3.5 years<sup>1</sup>

Note: Maturities are provided on a calendar year

Bond and Bank debt maturity schedule as of June 2024, excluding ECA loans and leases

<sup>1</sup> As of end June 2024

#### Shareholder base



As of November 2024

#### **EUTELSAT CSR MISSION**

4 QUALITY EBUCATION

Our CSR mission revolves around four primary pillars all of which are in alignment with our sustainable business model



As a member of the United Nations Global Compact since 2019, Eutelsat contributes to the achievement of 9 of the 17 SDGs









## ESG ratings

#### CSR POLICY RECOGNISED BY ESG RATING AGENCIES



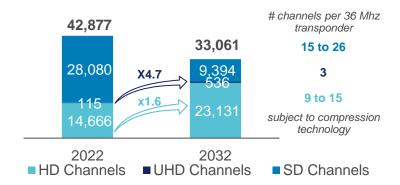
Given the nature of its activities, the Group has a limited impact on greenhouse gases emissions

Market trends in our key verticals

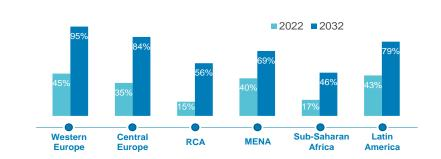


## Resilient long-term features of Video

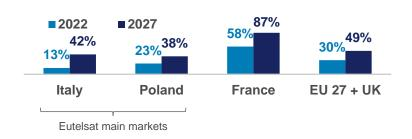
Decline in channel count partly offset by rise in more bandwidthhungry definition quality



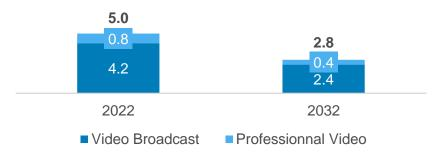
#### HD to grow in emerging video markets

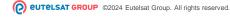


#### Fiber is far from reaching all households, even in Europe in 2026



#### Global video market in decline but still sizeable in the next decade (\$bn)





## Strong growth prospects for satellite Connectivity market

Connectivity: a \$22bn opportunity

Vertical	Drivers	2022 Market	2032 Market	10 y CAGR
Fixed Connectivity	Consumer broadband Internet access a fundamental need Universal service obligation pressure High cost of terrestrial rollout Long-term growth in individual data usage	<b>\$900</b> m	\$5.1bn	+18%
	Cellular Backhaul and Enterprise networks  Network extension Seamless integration in enterprise networks Growing data usages Ubiquitous coverage need	<b>\$2.8bn</b>	\$10.8bn	+14%
Mobile Connectivity	<ul> <li>Growing number of aircraft / ships</li> <li>Improved equipment / take-up rates</li> <li>Enhanced service leading to higher usages</li> </ul>	\$950m	\$3.6bn	+14%
Government services	<ul> <li>Defense budget increases</li> <li>Significant bandwidth demand</li> <li>Remote sites connection</li> </ul>	<b>\$700</b> m	\$2.3bn	+13%
		\$5.4bn	\$21.8bn	+15%

#### A \$22bn NGSO-driven connectivity market opportunity for satellites



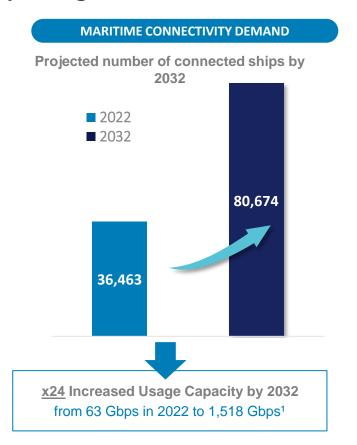
... mainly driven by NGSO growth

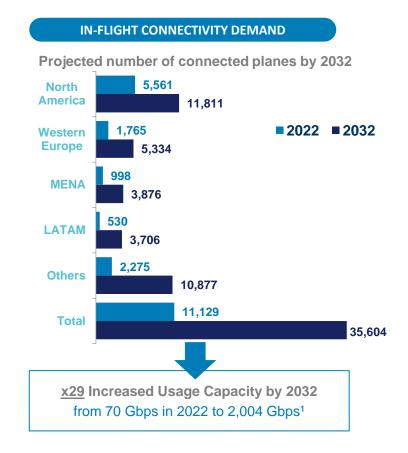
NGSO expected to grow c. 2.3x faster than overall market

NGSO to represent c. 70% of the market by 2032, mostly captured by LEO constellations



#### Mobility usages set to increase more than tenfold







# Combination with OneWeb



#### ONEWEB AT A GLANCE

#### **Overview**

- One-of-only two global broadband **LEO**
- ▶ 654 satellites at 1,200 kms
- 1.4 Tbps sellable capacity
- ► Target fast growth markets

#### **Assets**

- Global stakeholders
- c. \$5bn deployed on Capex
- Highly skilled organization
- Priority spectrum rights
- 654 satellites deployed

#### **Velocity**

- Revenue generating
- 5x usage growth on Network
- Strong distribution network
- Growing backlog

Unique asset, speed to market and a strong track record of execution



COLOR OF THE PROPERTY OF TH

#### Constellation operational and delivering proven performance

#### Network performance



#### User experience





HTS technology delivering up to 7Gbps per satellite



Average global latency of 70ms





Download speeds up to 195Mbps



Upload speeds up to 32Mbps



Satellite failure rate <1% one of the best in the industry



Supporting customers through fully managed services



High look angles leading to lower blockages

with telecom industry leaders



11 user terminal options available; LEO/GEO terminal expected to be available mid-2024 for mobility, opening new user cases

#### OneWeb has priority rights over Premium Spectrum bands

- OneWeb has secured about 6 GHz of bandwidth
  - Ku-band (User links)
  - Ka-band (Gateway links)
- Highest priority in Ku-band (2.5 GHz)
- Strong Priority in Ka-band (3.3 GHz)
- Other LEOs need to coordinate with or work around OneWeb to avoid interference

Strong Spectrum Positioning in Ku- and Ka-bands					
	Ku-Band	Ka-Band			
Bandwidth	2.5 GHz	3.3 GHz			
Priority Position	1 <sup>st</sup>	High			
Usage	User links	Gateway links			

Burden of coordination in Ku-band is on other operators not to interfere with OneWeb



### Strong commercial momentum

Major contracts boosting backlog



















#### Reinforcing network of distributors














## Landmark commercial deal with Intelsat for LEO capacity



- Strategic multi-year partnership valued at up to \$500 million over duration
  - Seven-year agreement commencing in mid-2024
  - Firm commitment of \$250m, including the \$45m deal signed in March 2023
  - Options for a further \$250m
- Significantly de-risking investment in OneWeb
- Highlighting the requirement for satellite operators to offer multi-orbit solutions





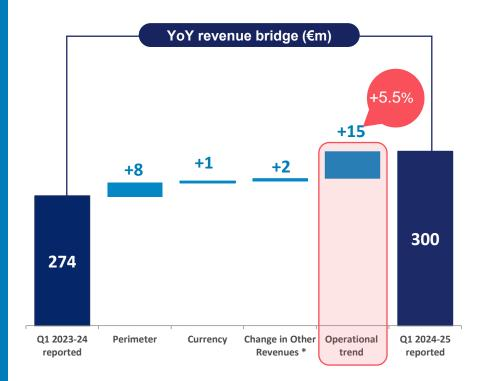
Q1 2024-25 Performance

## Recent Highlights

- ➤ First Quarter Operating Verticals revenues of €297 million, up 5.5% in line with expectations; Full year financial objectives confirmed
- Growth in Connectivity on the back of LEO-enabled solutions
- > Successful launch of the latest batch of 20 OneWeb satellites, reinforcing the constellation
- Multi-launch agreement with Mitsubishi Heavy Industries, adding further optionality for access to space

#### First Quarter 2024-25 revenues

- Total revenues of €300m, up +5.9% like-for-like<sup>1</sup>
- Slight positive currency effect
  - €/\$ rate of 1.09 vs 1.09 last year
- Positive swing of €2m in 'Other Revenues'
  - Of which €0.2m related to hedging
- Revenues of the Operating Verticals up 5.5% like-for-like YoY



<sup>\*</sup> Including Hedging revenues representing a €1m impact

<sup>&</sup>lt;sup>1</sup> Change at constant currency and perimeter. The variation is calculated as follows: i) Q1 FY 2024-25 USD revenues are converted at Q1 2023-24 rates; ii) Q1 2023-24 revenues are restated with the contribution of OneWeb from 1st July to 30 September 2023; iii) Hedging revenues are excluded..

## Q1 Revenues by vertical

VIDEO	
FIXED CONNECTIVITY	
GOVERNMENT SERVICES	
MOBILE CONNECTIVITY	
TOTAL OPERATING VERTICALS	
OTHER REVENUES	

REVENUE CONTRIBUTION <sup>1</sup>	REVENUES (€m)	LIKE-FOR-LIKE <sup>2</sup> YOY CHANGE
51%	151.8	-7.3%
19%	56.5	+30.1%
16%	46.4	+20.3%
14%	42.0	+18.8%
	296.7	+5.5%
	3.0	+€1.5m³

<sup>&</sup>lt;sup>1</sup> Share of each application as a percentage of total revenues excluding "Other Revenues".

<sup>&</sup>lt;sup>2</sup> Change at constant currency and perimeter. The variation is calculated as follows: i) Q1 FY 2024-25 USD revenues are converted at Q1 2023-24 rates; ii) Q1 2023-24 revenues are restated with the contribution of OneWeb from 1st July to 30 September 2023; iii) Hedging revenues are excluded.

<sup>3</sup> Of which €0.2m related to hedging revenues.

## Video

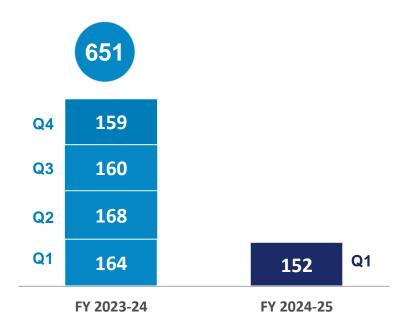


- Q1 revenues of €151.8m, down 7.3% YoY like-for-like<sup>1</sup>
  - Secular market decline
  - Lower occasional use in Professional Video
- Q1 revenues down 4.5% QoQ¹
- Several new and renewal contracts secured









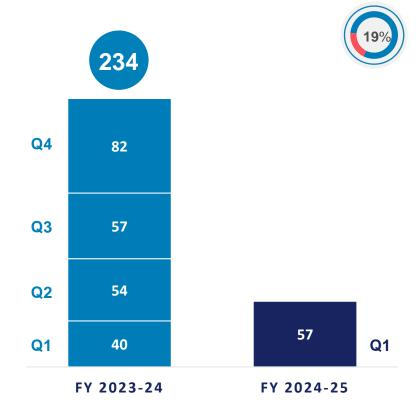
<sup>&</sup>lt;sup>1</sup> At constant currency and perimeter

## Fixed connectivity

- Q1 revenues of €56.5m, up 30.1% YoY like-for-like<sup>1</sup>
  - Acceleration in LEO services
  - Calendar effect of the entry into service of K-VHTS
- Q1 revenues down by 30.9% Q-o-Q¹
  - High level of equipment sale
  - Catch-up revenues recognition in Q4 FY24
- Recent commercial wins in LEO:
  - Multi-year agreement with Bayobab (MTN Group), for enterprises and cellular backhaul across Africa.
  - Contract with SoftBank to deliver connectivity for businesses and government agencies throughout Japan, marking Eutelsat's entry into the Japanese market





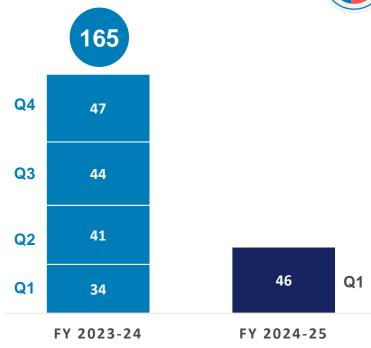


<sup>&</sup>lt;sup>1</sup> At constant currency and perimeter

## **Government Services**

- Q1 revenues of €46.4m, up 20.3% YoY like-for-like<sup>1</sup>
  - Contribution from LEO-enabled connectivity solutions
- Q1 revenues -1.0% QoQ¹
- Fall 2024 renewal campaign with US Department of Defence confirming improved trend of Spring 2024
  - Renewal rate above 80%





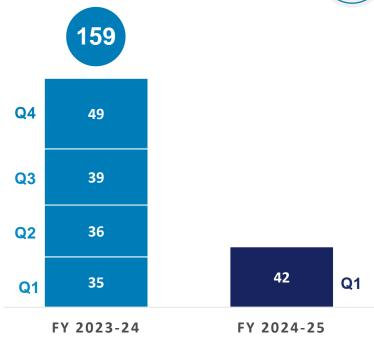
<sup>&</sup>lt;sup>1</sup> At constant currency and perimeter

## Mobile connectivity

- Q1 revenues of €42.0m, up 18.8% YoY like-for-like<sup>1</sup>
  - Ongoing strong growth of LEO-based connectivity solutions
  - Solid GEO performances, notably in aviation.
- Q1 revenues down by 14.6% QoQ¹
  - Equipment revenues recognized in Q4 FY24.
- Inmarsat Maritime selects OneWeb low Earth orbit network for integration into its NexusWave managed connectivity solution.








<sup>&</sup>lt;sup>1</sup> At constant currency and perimeter

## Backlog

- ▶ Backlog at €3.9 billion on 30 September 2024 vs. €3.4bn on 30 September 2023
- Representing 3.2 years of revenues
- Connectivity accounting for over half



## Strategy and Outlook



#### A THREE-PILLAR STRATEGY

#### RELYING ON A STRONG FOUNDATION

#### **Eutelsat Telecom pivot**

#### Maximize cash generation of legacy business

- To fund our transition towards high growth verticals
- Whilst continuing to generate value

#### **Building Connectivity business**

- In Broadband via KONNECT and **KVHTS**, in particular
- Via selected investments in other **Connectivity verticals**

#### **Preparing LEO NEXT GEN and Hybrid GEO-LEO**

- To capture LEO-enabled growth opportunities
- To maximize GEO-LEO synergies

Organisation, operating model, tools and systems

**Culture, Employees &** Competencies

**CSR**, open innovation and partnership strategy

# Key assumptions for FY 2024-25

- ✓ Progress on LEO ramp-up; full deployment of ground network expected by H1 2025
- Robust Connectivity growth, driven by acceleration of OW service revenues
- ✓ Offsetting Video revenues expected down by mid-single digits in line with the broader market
- Adjusted EBITDA embarking OW cost base at full operational run-rate; impact partially offset by further cost-savings measures

Progressive approach to OneWeb Next Generation constellation

- ✓ Future investments prioritising business continuity for customers
- ✓ Adapted to existing LEO network utilization
- ✓ Technology maturity
- ✓ Opportunities for partnerships
- ✓ Financing options linked to partnerships
- Within strict financial framework, and generating value for stakeholders



## Financial objectives<sup>1</sup>

REVENUES<sup>2</sup> ► FY 2024-25 revenues of the four operating verticals around the same level as FY 2023-24

ADJUSTED EBITDA<sup>3</sup>

► FY 2024-25 Adjusted EBITA margin slightly below the level of FY 2023-24

GROSS **CAPEX** 

▶ Between €700 and €800m in FY 2024-25

LEVERAGE

▶ Targeting medium-term net debt / EBITDA ratio of c. 3x

<sup>1</sup>At constant rate and perimeter and assuming no further material deterioration of revenues generated from Russian customers

<sup>2</sup>Outlook based on comparison with FY 2023-24 proforma basis as if OneWeb had been consolidated on July 1st 2023. FY 2023-24 revenues stood at 1,221m€ on a proforma basis

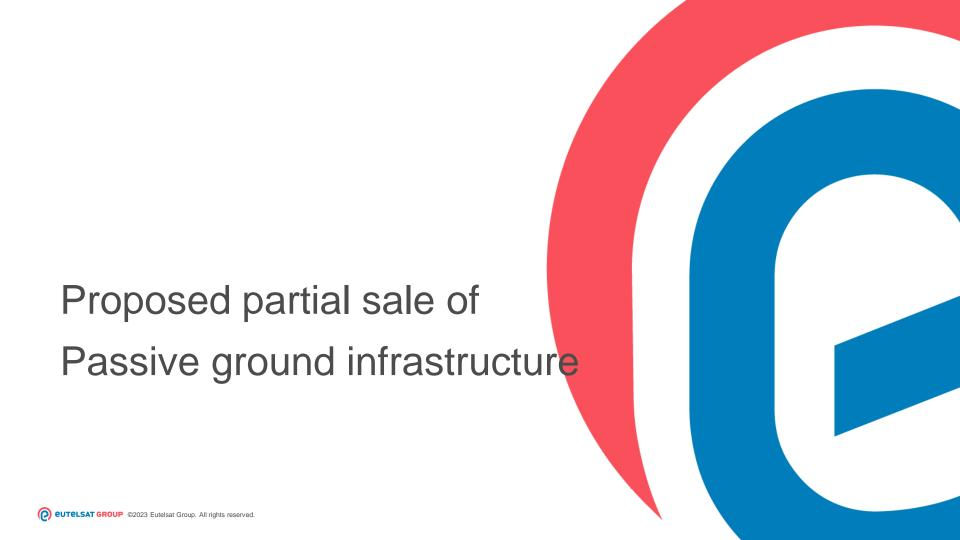
<sup>3</sup>Outlook based on comparison with FY 2023-24 proforma basis as if OneWeb had been consolidated on July 1st 2023. FY 2023-24 Adjusted EBITDA margin stood at 55.0% on a proforma basis

## Update on Iris<sup>2</sup>

- SpaceRISE consortium selected by EU to procure, build and operate Iris<sup>2</sup>, the European secure multi-orbit satellite constellation constellation
- Selection expected to lead to formal contract signing expected by the year end
- ► Eutelsat will participate in the PPP to build Iris², together with EU, ESA, SES and Hispasat
- Full commercial launch targeted by early 2030s
- Complementing Eutelsat's OneWeb LEO Gen 1 and Next Gen deployment
- Capex expected to be back-end loaded to the second half of this period
- Eutelsat investment to be consistent with generation of stakeholder value









### Rationale of the deal

- Creating the world's first pure-play, operator-neutral, ground station- as-aservice company
- ✓ Bringing together top-level teams combining satellite-specific knowledge with highly experienced infrastructure service operators for optimum customer service
- Shifting future passive ground infrastructure capex to the new entity
- Proceeds enabling Eutelsat to strengthen its financial profile and focus on the next generation of its multi-orbit constellation

### Details of contemplated deal

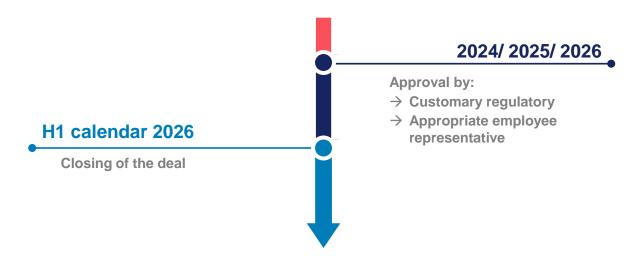
#### **Transaction Overview**

- ✓ Carve-out of the passive assets (land, buildings, support infrastructure, antennas and connectivity circuits for the combined portfolio of teleports and SNPs) to form new, standalone company
- ✓ EQT to own 80% capital
- ✓ EV of €790m, representing attractive EBITDA-Capex and EV/EBITDA multiples
- ✓ Eutelsat Group to remain long-term shareholder, customer, and partner with 20% holding
- ✓ Long-term framework master service agreement (MSA) covering services to be rendered by the new company to Eutelsat ensuring seamless continuity of activities

### **P** eutelsat group **EQT** 20% 80% **Financing Selected** AntennaCo providers services Long-term framework master service agreement (MSA) covering services *EUTELSAT GROUP* Satellite Other **Operators** Customers

**Post Transaction Structure** 

### Expected transaction timeline



- ▶ Closing of the transaction expected in the First Half of calendar 2026, conditional upon:
  - → Customary regulatory approval
  - → Appropriate employee representative approval

Appendix: FY 2023-24 Financials

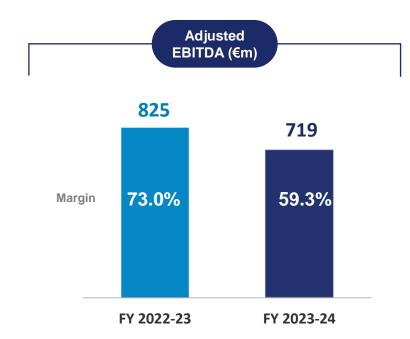


## **Profitability**

- FY 2023-24 Adjusted EBITDA at €718.9m down 12.9% YoY reported
- Reflecting:
  - higher operating costs due to the impact of the consolidation of OneWeb
  - Cost rise nevertheless contained at +8.9%<sup>1</sup>, reflecting cost control measures
- Adjusted EBITDA margin at 59.3% vs 73.0% a year earlier
- Adjusted EBITDA of €697.5m as per financial objectives<sup>2</sup>

<sup>1</sup> i) FY FY 2023-24 USD figures are converted at FY 2022-23 rates and ii) FY 2022-23 and FY 2023-24 figures are restated to include the contribution of OneWeb as if the operation had been completed from July 1st, 2022.

<sup>2</sup> ie. Pro-forma with 12 months' OW figures and based on a €/\$ rate of 1.00



## Net income

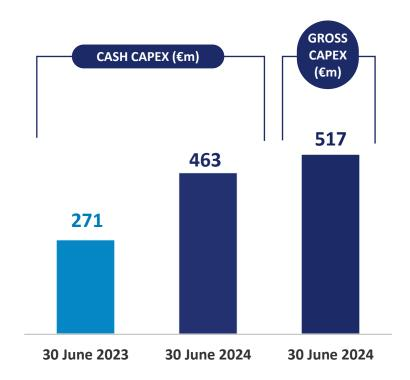
Extracts from the consolidated income statement in €m	FY 2022-23	FY 2023-24	CHANGE
Revenues	1,131	1,213	+7.2%
Adjusted EBITDA <sup>1</sup>	825	719	-12.9%
Operating income	573	(191)	n.a.
Financial result	(91)	(124)	-35.7%
Income tax	(67)	28	n.a.
Group share of net income	315	(310)	n.a.

<sup>&</sup>lt;sup>1</sup> Adjusted EBITDA defined as operating income before depreciation, amortization, impairments and other operating income/(expenses)

- Other operating costs of €208m, versus income of €204m last year, mainly due to last year's €352m payment related to Phase II of C-Band proceeds, as well as the fair value adjustment of shares owned by Eutelsat before the combination.
- Higher depreciation of €702m versus €456m a year earlier, reflecting perimeter effect of OneWeb and higher depreciation.
- Net financial result of -€123m versus -€91m a year earlier, reflecting higher interest costs partly offset by favorable evolution of foreign exchange gains and losses
- Income Tax gain of €28m versus charge of €67m last year, driven by the non-recognition of the deferred tax assets on OneWeb, partly offset by the recognition of deferred tax assets with respect to the French tax losses. In FY 2022-23, the tax charge reflected the 30% tax rate applied to the C-Band proceeds.
- Losses from associates of €23m versus €87m last year, change in consolidation treatment on OneWeb

## Cash Capex

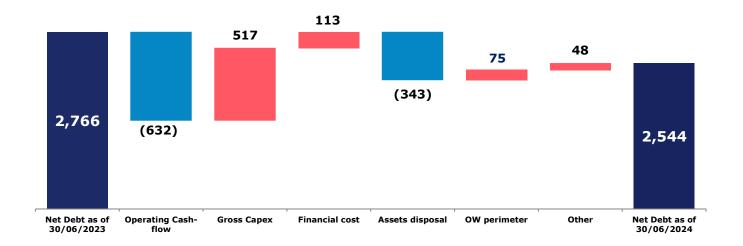
- **►** Cash Capex of €463 million
  - Reflecting the consolidation of OneWeb
- Below initial estimates due to LEO constellation phasing and capex delays
- Gross Capex¹ of €517 million
- ▶ From FY2024-25 onwards Gross Capex to be adopted as core indicator to provide clearer and more accurate representation of direct capital expenditures.



<sup>&</sup>lt;sup>1</sup> Excluding the financing of all or part of certain satellite programs under export credit agreements or through other bank facilities. Please refer to Appendix 3 to the press release for more details.

## Change in net debt

In €m

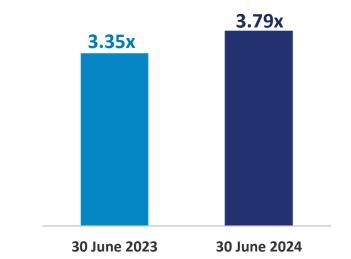




## Financial Structure

- ► Net Debt/Adjusted EBITDA ratio of 3.79x
  - Versus 3.35x as of 30 June 2023 and 4.13x at end December 2023
- Average cost of debt after hedging of 4.87%
  - Versus 2.96% in FY 23
- Average weighted maturity of 3.5 years
  - Versus 3.6 y at end-June 2023
- ► Undrawn credit lines and cash around €1.39 billion





### IR contacts



Joanna Darlington
Chief Communications and Investor Relations Officer

T: +33 6 74 52 15 31

E: jdarlington@eutelsat.com



Hugo Laurens-Berge
Investor Relations Officer
To 122 0 70 00 05 50

T: +33 6 70 80 95 58

E: hlaurensberge@eutelsat.com



Christine Lopez
IR Coordinator
T: +33 1 53 98 47 02
E: clapez@outoleat.com

E: clopez@eutelsat.com

#### Disclaimer

- NOT FOR RELEASE, PUBLICATION OR DISTRIBUTION. IN WHOLE OR IN PART, IN, INTO, OR FROM ANY JURISDICTION WHERE TO DO SO WOULD CONSTITUTE A VIOLATION OF THE RELEVANT LAWS OF THAT JURISDICTION.
- This presentation (including any oral briefing and any question-and-answer in connection with it) is for informational purposes only and is not intended to and does not constitute, represent or form part of and should not be construed as an offer or invitation to exchange or sell, or sollicitation of an offer to subscribe for or buy, or an invitation to exchange, purchase or subscribe for, any securities, any part of the business or assets described herein, or any other interests or the solicitation of any vote or approval in any jurisdiction in connection with the proposed transaction or otherwise. This presentation should not be construed as a recommendation to any reader of this presentation.
- This presentation contains projections or other forward-looking statements (including synergies) with respect to the anticipated future performance of the group resulting from the proposed combination between Eutelsat Communications and OneWeb. All statements other than historical facts included in this presentation, including without limitations, those regarding Eutelsat Communications' or OneWeb's position, business strategy, plans and objectives are forward-looking statements.
- Such information is sometimes identified by the use of the future tense, the conditional mode and forward-looking terms such as "estimates," "targets,", "projections" "forecasts," "intends," "should,", "has the ambition to," "considers," "believes," "could", "aim", "may", project", "will", "likely", "would" and other similar words or expressions or the negative thereof. Such forward looking statements (including synergies) are unaudited and for illustrative purposes only and are based on management's reasonable assumptions and adjustments, and current available information. Such projections and forward-looking statements involve risks, and uncertainties, many of which are not within Eutlestat Communications" or OneWeb's control, including but not limited to those described in the documents filed by Eutelsat Communications with the Autorité des marchés financiers. Actual future results may differ materially from those projected or forecast in the forward-looking statements, in particular due to the uncertainties as to whether the synergies and value creation from the proposed combination will be realized in the expected time frame, the risk that the businesses will not be successfully integrated, the possibility that the proposed combination will not receive the necessary approvals, that the anticipated timing of such approvals will be delayed or will require actions that will adversely affect the anticipated benefits of the proposed combination will not be completed.
- Unless otherwise stated, the financial information relating to OneWeb set out in pages 19, 23, 28 and 53 of this document is provided on an unaudited basis and based on OneWeb management's reasonable assumptions and adjustments. OneWeb's standalone EBITDA and revenue prospects on slides 53 and 54 reflect Eutelsat's expectations before synergies. Such financial information is presented as at the date of this document and does not purport to represent what OneWeb's financial results will be on an audited basis or in any future periods."
- Nothing contain herein is, or should be relied upon as, a promise or representation, whether as to the past or to the future, and no reliance, in whole or in part, should be placed on the fairness, accuracy, completeness or correctness of the information contained herein. In particular, no representation or warranty, express or implied, is made as to the achievement or reasonableness of, and no reliance should be placed on, any projections, estimates, forecasts, targets or other forward-looking statements contained herein. None of Eutelsat Communications or OneWeb, their shareholders, subsidiaries, affiliates or associates or their respective directors, officers, employees, representatives or advisers accepts any responsibility or liability whatsoever (whether directly, indirectly, indirectly,
- There can be no assurance that the proposed combination between Eutelsat Communications and OneWeb will be consummated or that the anticipated benefits will be realized. In particular, the proposed combination is subject to various regulatory approvals and the fulfillment of certain conditions, including the approval by the general meeting of shareholders Eutelsat Communications of the contribution of OneWeb ordinary shares to Eutelsat Communication SA, in consideration for newly issued shares of Eutelsat Communications SA. There can be no assurance that any such approvals will be obtained and/or such conditions, such conditions, such conditions will be met.
- Certain industry and market data contained in this presentation has come from official or third-party sources. Third party industry publications, studies and surveys generally state that the data contained therein have been obtained from sources believed to be reliable, but that there is no guarantee of the accuracy or completeness of such data. While Eutelsat Communications believes that each of these publications, studies and surveys has been prepared by a reputable source, Eutelsat Communications has not independently verified the data contained therein. In addition, certain of the industry and market data contained in this presentation has come from Eutelsat Communications' own internal research and estimates based on the knowledge and experience of Eutelsat Communications' management in the market in which Eutelsat Communications operates. While Eutelsat Communications believes that such research and estimates are reasonable and reliable, they, and their underlying methodology and assumptions, have not been verified by any independent source for accuracy or completeness and are subject to change without notice. Accordingly, undue reliance should not be placed on any of the industry or market data contained in this presentation.
- Any securities referred to in this presentation have not been and will not be registered under the United States Securities Act of 1933, as amended (the "US Securities Act") or the securities laws of any state or other jurisdiction of the United States except pursuant to an exemption from, or in a transaction not subject to, the registration requirements of the US Securities Act and in compliance with any applicable securities laws of any state or other jurisdiction of the United States. There has been and will be no public offering of securities in the United States.
- · Due to rounding, numbers presented throughout this and other documents may not add up precisely to the totals provided and percentages may not precisely reflect the absolute figures.
- In the United Kingdom, this presentation is made only to and directed only at (a) persons who have professional experience in matters relating to investments falling within Article 19(5) of the Financial Services and Markets Act 2000 (Financial Promotion) Order 2005 (the "Order") or (b) persons falling within Article 49(2)(a) of the Order or (c) other persons to whom it may otherwise be lawfully communicated (each such person").
- The distribution of this presentation or any information contained in it may be restricted by law in certain jurisdictions, and any person into whose possession any document containing this presentation or any part of it comes should inform themselves about, and observe, any such restrictions. Any failure to comply with applicable requirements may constitute a violation of the laws and/or regulations of any such jurisdiction.
- In connection with the proposed transaction, Eutelsat Communications intends to file with the AMF and publish an information document in connection with the listing of its shares to be issued in exchange for the contribution by OneWeb shareholders of part of the OneWeb shares. Investors are urged to carefully read all relevant documents published in connection with the proposed combination, including the information document when it becomes available, because they will contain important information about the proposed transaction. Investors may obtain free of charge a copy of the information document as well as other documents filed with the AMF (when they become available) on Eutelsat Communications' website (at https://eutelsat.com) and, where relevant, on the AMF's website at www.amf-france.org.

eutelsat Group ©2023 Eutelsat Group. All rights reserved.